


BOUNDARY SUB TECHNIQUES

Presented by; Scott Calvert

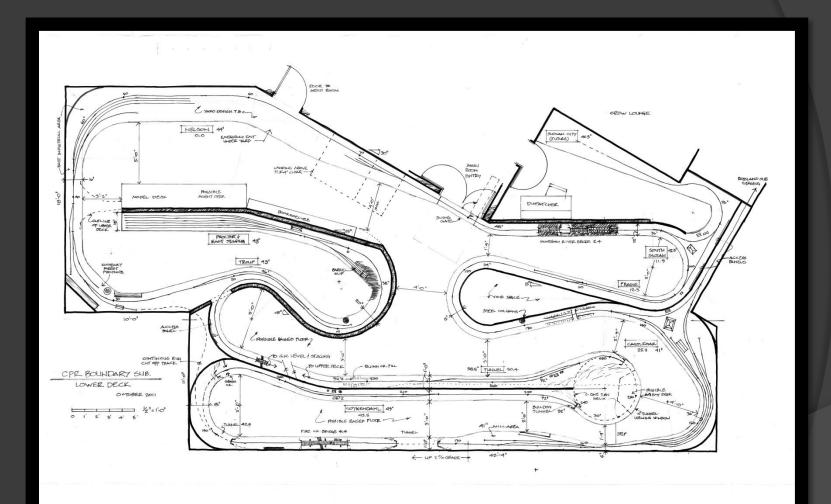
Vancouver Train Expo 2015



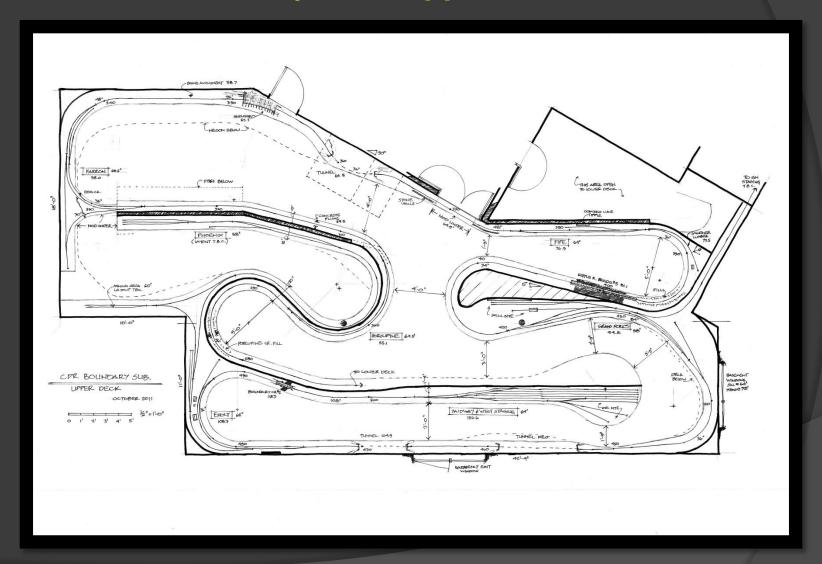
WHY I CHOSE TO MODEL THE BOUNDARY SUBDIVISION



Boundary Sub; lower deck plan



Boundary Sub; Upper Deck Plan



STUFF WE ARE GOING TO TRY & COVER;

- General room preparation
- Module Pre-fabrication & mass production
- Using Mock up techniques
- Styrofoam roadbed templates
- Turnout templates
- Swing gate construction
- Spline roadbed system
- Cork and roadbed
- Pre-wiring techniques
- Miscellaneous items


ROOM PREPARATION




2012 AFTER MOVE IN



CURRENT STATUS







CONSTRUCTION OF CURVED DIVIDER WALLS



















MODULE PRE-FABRICATION & MASS PRODUCTION







PLYWOOD MODULES











West Staging















USING MOCK UPS


Main Peninsula Framing Mock up





Mock Up Structures







TROUP JUNCTION TRESTLE LAYOUT




STYROFOAM ROADBED TEMPLATES



















TURNOUT TEMPLATES



http://www.handlaidtrack.com/Fast-Tracks-Printable-Track-Templates-s/11.htm










ROOM ENTRANCE SWING GATE CONSTRUCTION


































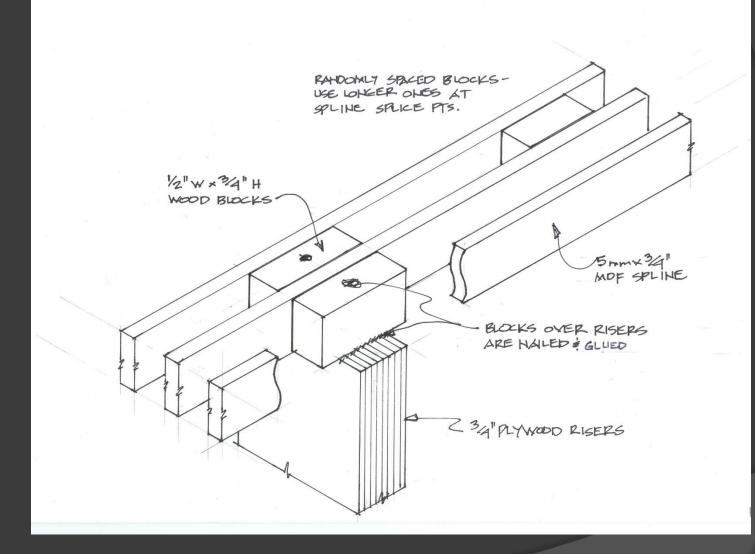









SPLINE ROADBED SYSTEM















































CORK ROADBED



















PRE-WIRING TECHNIQUES














MISCELLANEOUS















THANK YOU



WEB SITE; www.cprboundarysub.ca

EMAIL; scottcalvert@shaw.ca